New Zealand Firearms Amnesty & Buy-back

Provisional data as at 20/02/2020

District Overview - Eastern



District Overview - Central



Collection opportunities



25%

49 Local collection points



Dealers participated as hand-in locations

Collection opportunities



67 Local collection points

Breakdown of firearm hand-ins (Excludes UPI and dealer stock)

Buy-back firearms by condition

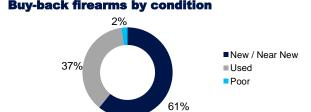
2%



52%

Dealers participated as hand-in locations

Breakdown of firearm hand-ins (Excludes UPI and dealer stock)

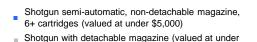


Buy-back firearms by condition

Buy-back firearms by pricelist category ■ Centerfire semi-automatic (valued at under \$10,000) 6% 1% Rifle 11+ rounds (valued at under \$2,000) 12% Shotgun pump action, non-detachable magazine, 6+

\$5.000)

56%

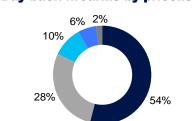


Rifle 11+ rounds (valued at \$2,000 or more)

cartridges (valued at under \$5,000)

Buy-back firearms by pricelist category

46%



■ Centerfire semi-automatic (valued at under \$10,000)

■Used

Poor

■ New / Near New

Rifle 11+ rounds (valued at under \$2,000)

Shotgun pump action, non-detachable magazine, 6+ cartridges (valued at under \$5,000)

Shotgun semi-automatic, non-detachable magazine, 6+ cartridges (valued at under \$5,000)

Shotgun with detachable magazine (valued at under

Rifle 11+ rounds (valued at \$2,000 or more)